

Height Gauges



TESH - hife LECHNOLOGY

124975 |⊕| |±





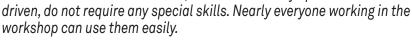
INSPECTION DURING THE COURSE OF THE MANU-**FACTURING PROCESS**

Height gauges are single-axis handtools made to measure on a surface plate, preferably on granite. The TESA-µHITE version being offered in this section clearly shows that combining a surface plate with any height gauge can create a complete measuring system.

Providing the necessary versatility, they are well suited for dimensional inspection directly on a machine or a group of machines, usually during the various setting and sampling operations throughout the whole manufacturing process.

They are specially made for checking parts that are difficult to machine due to their critical sizes.





SCS Calibration Certificate

The newly implemented TESA-HITE and TESA MICRO-HITE production line now also includes its own temperature-controlled laboratory recently certified by the Swiss Accreditation Service (SCS), so that each height gauge comes with a SCS calibration certificate provided free of charge.

The negligible temperature variation ($20^{\circ}\text{C} \pm 0,1^{\circ}$) along with the use of high-precision step gauges allow the lowest uncertainty of measurement to be achieved during the calibration process.

As a first step, all values needed for automatic compensation for the systematic errors of the finished height gauge through Computer Aided Accuracy (CAA) are captured.

Once conveniently calculated, each single compensation value is then stored in the tool memory so as to allow the automatic calculation of the measured values during calibration.

Finally, the relevant calibration certificate is issued based on the values obtained during a new series of measurements taken at another measuring station, also equipped with step gauges. The applied calibration procedure together with the SCS based certification ensure that every TESA height gauge is traceable to national standards.



Height Gauges - One of TESA's Strengths

TESA offers the largest range of height gauges for reliable one or two-dimensional measurements. End users can choose the most suitable model not only according to the requirements of their metrology applications, but also according to their financial

This wide range goes from the simple height and scribing gauge to the motorised vertical column suitable for high-precision measurements in two coordinate directions.





HEIGHT GAUGES



		O			1D	Ø	上	4	2D	<u> </u>	Motorized
	Height Gauges	μm (L in m)	Standard Accessory (mm)	Special Accessory (mm)							
	TESA-HITE Magna	8	870	1095	•	•					
	TESA-HITE	2,5 + 4L	870	1095	•	•	•				
	TESA-HITE plus M	2,5 + 3L	860	1085	•	•	•	•	•	•	•
	TESA MICRO-HITE	2 + 3L	1075	1300	•	•	•	•	•		
	TESA MICRO-HITE plus M	1,9 + 1,5L	1075	1300	•	•	•	•	•	•	•
.1	TESA-µHITE	1 or 2	160	360	•	•					•
	TESA-µHITE + POWER PANEL plus M	1 or 2	160	360	•	•		•	•	•	•
Ł	ETALON height and scribing gauges	40	1000	-	•						





Conceived using well-proven TESA technology, both the TESA-HITE magna 400 and 700 models are equipped with the TESA patented magna µ measuring system and can be used in the harshest workshop conditions, especially where the gauges are exposed to splashing liquids of any kind and the penetration of dust particles. Their unique characteristics means that the gauges offer the most favourable price/performance ratio found in the market and constitute an essential tool in the workshop. Robust and reliable, their futuristic design guarantees maximum strength when used near production machines. Each height gauge is provided with a rechargeable battery and can be used to measure height or step dimensions as well as diameters, centre to centre distance of bores or grooves, the size of grooves and much more.

- Wide application range, two sizes available with measuring span to 415 mm/ 16 in or 715 mm/28 in, respectively.
- Electronics totally protected against oil and water splashing or dust particles
- Control panel with numerical display to 0,001 / 0,005/0,01 mm or 0,0001/0.0002/0.001 in.
- Dynamic probing of the workpiece with a constant measuring force.
- Easiness, high reliability when checking bores or shafts using TESA's unique device for automatic detection of the culmination point - patented.
- Acoustic signal to acknowledge value capture, also conveniently program-
- Ability to measure parallelism errors.
- TESA's magnetic system, guaranteeing correct operating even in harsh workshop conditions - patented.
- Large LC display, also with symbols for the measuring functions.
- Zero-setting anywhere within the measuring range.
- PRESET function for entering any given value.
- Metric/inch conversion.
- RS 232 data output.
- SCS calibration certificate provided with each height gauge.









Factory standard



83 x 49 mm LC display. 7-decade plus minus sign. Also with graphical symbols for all active functions.



0,001 / 0,005 / 0,01 mm or 0.0001 / 0.0002 / 0.001 in



12 mm



Magnetic scale



Metric/Inch conversion



Nickel plated gauge base (chemical coating)



1,5 ± 0,5 N (at switch point)



500 mm/s 20 in/s



Measuring span. application range and precision: see relevant table on page N-5.



Probing head mounted on a ball-bearing, hand wheel for head displacement, fine setting. Head drive carriage can be locked.



RS232



Rechargeable batteries, 6V



60 h









-10°C to 40°C

-10°C to 60°C

100 %

IP55 or IP65 for both electronics and measuring system (IEC 60529)

EN 61326, Class B (with disconnected charger)

See table

Shipping packaging

Identification number

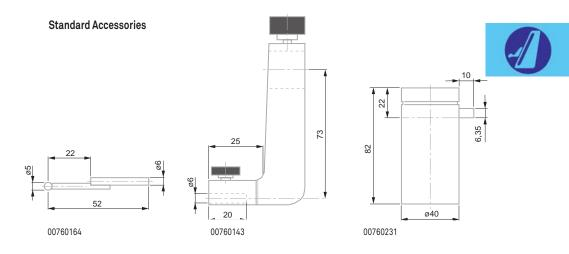
Declaration of conformity

SCS calibration certificate

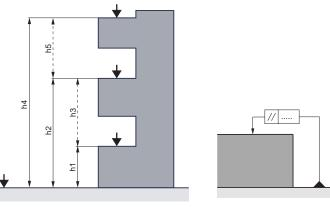
No			
		mm	in
00730047	Height gauge TESA-HITE magna 400	415	16
00730059	Height gauge TESA-HITE magna 700	715	28
CONSISTING	G OF:	400	700
00760143	Standard probe insert holder	•	•
00760157	Rechargeable battery, 6V	•	•
00760164	Standard probe insert with 5mm dia. tungsten carbide ball tip	•	•
00760231	Master piece for establishing the probe constant, nominal dimension 6,350 mm / 0.250 in	•	•
04761054	Mains adapter 100 ÷ 200 VAC / 50 ÷ 60 Hz	•	•
04761055	Cable EU for mains adapter	•	•
04761056	Cable US for mains adapter	•	•
OPTIONAL A	CCESSORIES:		
04761052	Extension cable, Sub-D 9p/f to 9p/m, 2 m		
04761063	Sub-D 9p/m to USB cable, 2 m		

Technical Data

	Models		TESA-HITE magna 400	TESA-HITE magna 700
		mm in	415 16	715 28
	With standard accessory	mm in	0 ÷ 570 0 ÷ 22	0 ÷ 870 0 ÷ 34
	With probe insert holder No. 00760057	mm in	0 ÷ 625 0 ÷ 24	0 ÷ 925 0 ÷ 36
	With probe insert holder No. S07001622	mm in	0 ÷ 795 0 ÷ 31	0 ÷ 1095 0 ÷ 43
(1)	With standard accessory	μm in	< 8 < 0.0003	< 8 < 0.0003
	With standard accessory		On flat surfaces: $2 \sigma = \langle 3\mu m / \langle 0.0001 lnto bores: \\ 2 \sigma = \langle 5\mu m / \langle 0.0002 lnto bores: \\ 2 \sigma = \langle 5\mu / \langle 0.0002 lnto bores: \\ 2 \sigma = $	
		kg	15	18

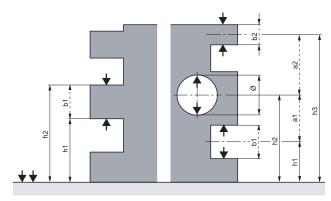






One-dimensional measurement

Measurement of parallelism



One-dimensional measurement









Factory standard



83 x 49 mm LC display. 7-decade plus minus sign. Also with graphical symbols for all active functions.



0,0001 / 0,001 / 0,01 mm or 0.00001 / 0.0001 / 0.001 in



2 mm



Incremental glass scale, opto-electronic



mm/In conversion



Frontal, model 400 < 9 µm, model 700 <13 µm



Nickel plated gauge base (chemical coating) with bottom face including 3 resting points, finely lapped.



1,5 ± 0,5 N (at switch point)



500 mm/s 20 in/s



Air-cushion for easy displacement over the surface plate. Measuring span, application range and precision: see table on page N-8.



Probing head mounted on a ball-bearing, hand wheel for head displacement, fine setting. Head drive carriage can be locked.



RS232



Rechargeable batteries, 6V



≈ 60 h

TESA-HITE 400 / 700

By their robustness and reliability, the TESA-HITE 400 and 700 provided with its optoelectronic incremental rule (TESA patented) measurement system are ideally suited for applications in the workshop.

Their battery power gives them full autonomy.

Each version allows, among other things, the entry height dimensions or staged, the diameter, the distance between two grooves or two holes and groove width.

- Integrated air-bearing for easy displacement across the granite plate.
- Electronics totally protected against oil and water splashing, dust particles (IP65).
- Control panel with numerical display to 0,0001 / 0,001 / 0,001 mm or 0.00001 / 0.0001 / 0.0001 in.
- Dynamic probing of the workpiece with a constant measuring force.
- Easiness, high reliability when checking bores or shafts using TESA's unique device for automatic detection of the culmination point – patented.
- Acoustic signal to acknowledge value capture, also conveniently programmable.
- Ability to measure any deviation in parallelism.
- Possible use of a digital sensor for determining perpendicularity errors with stated angle of the linear regression line.
- Patented TESA's opto-electronic system. Long-lasting stability of the glass scale for unbroken high accuracy.
- Large LC display with symbols for the measuring functions.
- Zero-setting anywhere within the measuring range.
- PRESET function for entering any given value.
- Metric/inch conversion.
- RS 232 data output.
- SCS calibration certificate provided with each height gauge.







No			
		mm	in
00730043	TESA-HITE 400	415	16
00730044	TESA-HITE 700	715	28
CONSISTING	G OF:	400	700
00760143	Standard probe insert holder	•	•
00760157	Rechargeable battery, 6V	•	•
00760219	Master piece for establishin the probe constant, nominal dimension to 6,350 mm / 0.250 in	•	•
00760226	Electric pump for creating the air-cushion beneath the gauge base, already mounted	•	•
00760227	Standard probe insert with shank and 5 mm dia. ball tip in tungsten carbide	•	•
04761054	Mains adapter 100 ÷ 200 VAC / 50 ÷ 60 Hz	•	•
04761055	Cable EU for mains adapter	•	•
04761056	Cable US for mains adapter	•	•
OPTIONAL A	CCESSORIES:		
04761052	Extension cable, Sub-D 9p/f to 9p/m, 2 m		
04761063	Sub-D 9p/m to USB cable, 2 m		
04760070	RS port, used to connect a digital sensor for perpendicularity measurement		

(12 ± 1,5) x 10⁻⁶ K⁻¹



10 °C to 40 °C



-10 °C to 60 °C



80 %, non-condensing



IP40, electronics to IP65 (IEC 60529)



EN 61326, Class B (with disconnected charger)



See table opposite



Shipping packaging



Identification number



Declaration of conformity

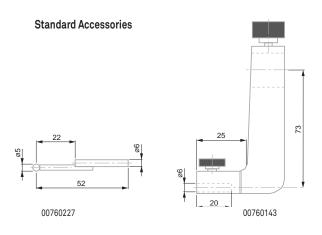


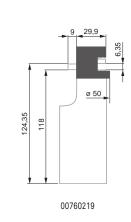
SCS calibration certificate

Technical data

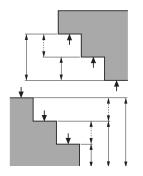
iccillicat uat	.a			
	Models		TESA-HITE 400	TESA-HITE 700
		mm in	415 16	715 28
	With standard accessory	mm in	0 ÷ 570 0 ÷ 22	0 ÷ 870 0 ÷ 34
	With probe insert holder No. 00760057	mm in	0 ÷ 625 0 ÷ 24	0 ÷ 925 0 ÷ 36
	With probe insert holder No. S07001622	mm in	0 ÷ 795 0 ÷ 31	0 ÷ 1095 0 ÷ 43
OE	With standard accessory	μm in	(2,5 + 4 L) µm (L in m) (0.0001 + 0.000004 L)	
	With standard accessory		On flat surfaces: $2 \sigma = \langle 2 \mu m / \langle 0.000 \rangle$ Into bores: $2 \sigma = \langle 3 \mu m / \langle 0.000 \rangle$	
	Frontal, mecanical	μm in	9 0.00035	13 0.0005
		kg	27	32



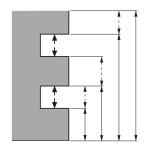




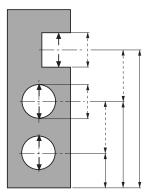




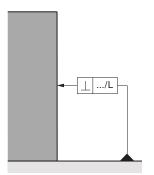
One-dimensional measurement



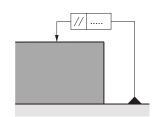
One-dimensional measurement



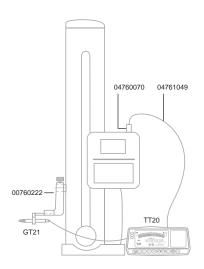
One-dimensional measurement



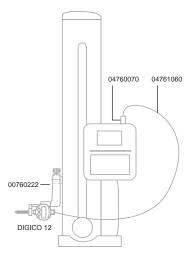
Perpendicularity measurement



Parallelism measurement



Configuration for perpendicularity measurement



Configuration for perpendicularity measurement





TESA-HITE Plus M 400 / 700

The added value of the motorised TESA-HITE plus M 400 / 700 is not only noticeable in their technical features, but also in their ease of use. Combine with the programming function, this solution is ideal for recurrent measurements in the shop floor environment.

Advanced functions allow for complex calculations such as those required for two-axis or perpendicularity measurement. These height gauges with outstanding features offer the most attractive price/performance relationship, making them indispensable for the workshop.

- Wide application range.
- Electronics entirely protected from the penetration of liquids and dust particles.
- Integrated air cushion, mounted control panel.
- Easy, intuitive use of the rotary power control.
- Provide all the measuring functions of a dedicated motorised column, including height, diameter, distance, parallelism, perpendicularity, straightness, angle and 2D measurement besides programming, automatic probing cycles, statistical value processing.
- TESA's patented measuring system, opto-electronic.
- Probe insert holder and inserts compatible with those of TESA MICRO-HITE.
- SCS calibration certificate attached to each height gauge.







Factory standard



Dual LC display, 128 x 63 mm in size.



Dual LC display, 128 x 63 mm in size. • Upper display field for length values

- for length values (7 segments/sign) also with symbols for the functions. • Lower full dot
- Lower full dot display field for perpendicularity and straightness along with symbols for all operator-controlled function keys.
- 7 segment display plus minus sign for the measured values



0,0001 / 0,001 / 0,01 mm or 0.00001 / 0.0001 / 0.001 in



Incremental glass scale, opto-electronic data capture



Main display with a size to 12,7 x 6,4 mm or 6,3 x 4,2 mm for auxiliary display



Frontal for models 400 = < 8 µm 700 = < 12 µm



Rugged nickel plated gauge base having 3 resting points, finely lapped.



1 N. Coupled servomotor for triggering the measuring force.



Air bearing for easy displacement on the granite plate. For measuring span, application range and precision: see the table on page N-11. 30 function keys available on the keyboard.



Measuring head mounted on a ball-bearing. Electro-motorised head displacement at varying speeds from 7,5 up to 40 mm/s. Manual displacement: ≤ 600 mm/s. Automatic value acquisition with a constant measuring force.



RS232



Rechargeable batteries, 6V



≈ 60 h, full charging takes 8 hours



HEIGHT GAUGES









80 %, non-conden
sing

C	See table opposite

Shipping	packagin

No	Identification
MOL	number

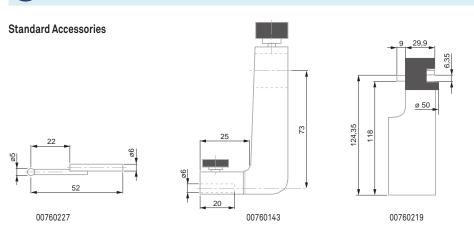




No			
00730045	TESA-HITE plus M 400	405	16
00730046	TESA-HITE plus M 700	705	27
00730057	TESA-HITE plus M 400 + printer	405	16
00730058	TESA-HITE plus M 700 + printer	705	27
CONSISTING	OF:	400	700
00760143	Standard probe insert holder	•	•
00760157	Rechargeable battery, 6V	•	•
00760219	Master piece for establishin the probe constant, nominal dimension to 6,350 mm / 0.250 in	•	•
00760226	Electric pump for creating the air-cushion beneath the gauge base, already mounted	•	•
00760227	Standard probe insert with shank and 5 mm dia. ball tip in tungsten carbide	•	•
04761054	Mains adapter 100 ÷ 200 VAC / 50 ÷ 60 Hz	•	•
04761055	Cable EU for mains adapter	•	•
04761056	Cable US for mains adapter	•	•
OPTIONAL A	CCESSORIES:		
04760070	RS port, used to connect a digital sensor for perpendicularity measurement		
04761052	Extension cable, Sub-D 9p/f to 9p/m, 2 m		
04761063	Sub-D 9p/m to USB cable, 2 m		
04765008	Thermal paper 57 MM		

Technical Data

iecillicat De	ita			
	Models		TESA-HITE plus M 400	TESA-HITE plus M 700
		mm in	405 16	705 27
	With standard accessory	mm in	0 ÷ 560 0 ÷ 22	0 ÷ 860 0 ÷ 33
	With probe insert holder No. 00760057	mm in	0 ÷ 615 0 ÷ 24	0 ÷ 915 0 ÷ 35
	With probe insert holder No. S07001622	mm in	0 ÷ 785 0 ÷ 31	0 ÷ 1085 0 ÷ 42
O	With standard accessory	μm in	(2,5 + 3 L) μm (L in m) (0.0001 + 0.000003 L) in (L in	in)
	With standard accessory		On flat surfaces: $2 \sigma = \langle 1 \mu m / \langle 0.00005 \text{ in} \rangle$ Into bores: $2 \sigma = \langle 2 \mu m / \langle 0.0001 \text{ in} \rangle$	
	Frontal, mecanical	μm in	8 0.00031	12 0.00047
		kg	27	32













TESA IG-13

TESA MICRO-HITE 350 / 600 / 900

Autonomous instruments for measurement in one or two coordinate directions of inside dimensions, outside, step, height, depth and distance on geometric elements with flat, parallel or cylindrical surfaces.

The culmination point is automatically entered on the bores and shafts - With memory function "max.", "min." and "max.-min." as dynamic measurement. The use of digital probe TESA IG-13 can also capture perpendicularity, rectitude and parallelism differences, as well as errors of radial and axial runout. Operating results in accordance with ISO 1101.

- State-of-the-art concept associated with a high-quality design is the fruit of years of experience in the manufacture of electronic height gauges.
- Ideal for dimensional inspection close to the manufacturing cell. No cumbersome cables to clutter up the working area.
- Fast, simple and reliable probing of the workpiece or holes, especially.
- 3 main gauges available with either a 365, 615 or 920 mm measuring span.
- Numerical display to 0,0005, 0,001, 0,01 and 0,1 mm, or equivalent inch units.
 - Extremely accurate measuring of deviations from length, straightness and perpendicularity due to the automatic correction of the bias errors through CAA (Computer Aided Accuracy).
 - Coefficient of linear expansion identical to steel (11,5 x 10⁻⁶ K⁻¹).
 - POWER PANEL for value processing and output with interactive display to guide the operator.
 - No manual calculation.
 - 99 workpiece oriented measurement cycles, programmable. Each cycle includes a number of 64 features with related limits of size.
- Built-in printer for result output or possible use of an external printer unit to get a hard copy in A4 format.
- RS232 data output.
- Every height gauge comes with a SCS calibration certificate.







Factory standard



Incremental glass scale with reference point, dividing period of 20 µm. Opto-electronic value capture (TESA patent).



Frontal, model 350 < 7µm, model 600 < 9µm, model 900 < 11µm



Rugged nickel plated base with bottom face including 3 resting points finely lapped



1,6 ± 0,25 N (at switch point for value capture)



300 mm/s 12 in/s



Air cushion usable for easy move of the height gauge over the surface plate.



Measuring span, application range and accuracy as stated in technical data table





Rechargeable batteries, 6 V, 3,0 Ah or mains adapter



≈ 12 hours for one battery pack; ≈ 2 hours for the pump used to form the air cushion



11,5 x 10⁻⁶ K⁻¹



10°C to 40°C



-10°C to 60°C



80 % non-condensing



IP40 (IEC 60529)



EN 61326-1, Class B (with disconnected charger)



Net weight (w/o panel nor battery pack) Main gauges 350: 33 kg 600: 38 kg 900: 45 kg



Shipping packaging



Identification number



SCS calibration certificate



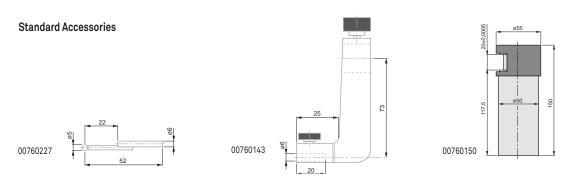


			4	m
No			Ų	
		mm		in
00730033	SET MICRO-HITE 350	365		14
00730034	SET MICRO-HITE 600	615		24
00730035	SET MICRO-HITE 900	920		36
CONSISTING	G OF:	350	600	900
00730021	TESA MICRO-HITE 350 main gauge	•		
00730022	TESA MICRO-HITE 600 main gauge		•	
00730023	TESA MICRO-HITE 900 main gauge			•
00760141	Rechargeable battery pack	•	•	•
00760142	Electric pump for creating the air-cushion beneath the gauge base, already mounted	•	•	•
00760143	Standard probe insert holder	•	•	•
00760150	Master piece for establisching the probe constant, nominal dimension to 20,000 mm / 0.78740 in	•	•	•
00760151	Dust cover for TESA MICRO-HITE 350	•		
00760152	Dust cover for TESA MICRO-HITE 600		•	
00760153	Dust cover for TESA MICRO-HITE 900			•
00760227	Standard probe insert with shank and 5 mm dia. ball tip in tungsten carbide	•	•	•
04761054	Mains adapter 100 ÷ 200 VAC / 50 ÷ 60 Hz	•	•	•
04761055	Cable EU for mains adapter	•	•	•
OPTIONAL A	CCESSORIES:			
00760144	Add-on fine adjust device for extra fine movement of the measuring head, complete			
00760157	Rechargeable battery, 6V			
04761023	Cable: miniDIN 8p/m to Sub-D 9p/f, 2m for TT10 and MICRO-HITE manual versions 1	0/11/12		
04761056	Cable US for mains adapter			

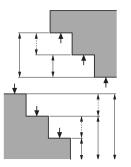
Technical Data

-					
	Models		MICRO-HITE 350	MICRO-HITE 600	MICRO-HITE 900
		mm in	365 14	615 24	920 36
	With standard accessory	mm in	0 ÷ 520 0 ÷ 20	0 ÷ 770 0 ÷ 30	0 ÷ 1075 0 ÷ 42
	With probe holder No. 00760057	mm in	0 ÷ 575 0 ÷ 22	0 ÷ 825 0 ÷ 32	0 ÷ 1130 0 ÷ 44
	With probe holder No. S07001622	mm in	0 ÷ 745 0 ÷ 29	0 ÷ 995 0 ÷ 39	0 ÷ 1300 0 ÷ 51
(1)	With standard accessory		(2 + 3 L) μm (L (0.0001 + 0.00	in m) 00003 L) in (L in i	in)
	With standard accessory		$2 \sigma = \leq 1 \mu m /$	≤ 0.00005 in	
	Frontal, mechanical	μm in	7 0.00028	9 0.00035	11 0.00043
	Frontal and lateral with TESA IG-13 probe	μm in	6 0.00024	8 0.00031	10 0.00039

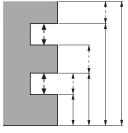




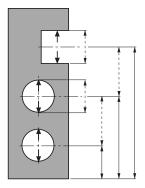




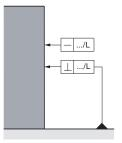
One-dimensional measurement



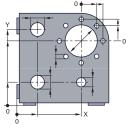
One-dimensional measurement



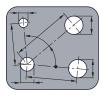
One-dimensional measurement



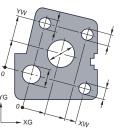
Programme functions for the detection of form and position errors. With use of a TESA IG-13 digital probe.



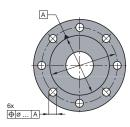
Two-Dimensional Measurement



Two-Dimensional Measurement



Two-Dimensional Measurement



Two-Dimensional Measurement













Main Display 12,7 x 6,4 mm, 6,3 x secondary display 4,2 mm.



Floating zero



Conversion mm/in



Through TESA MICRO-HITE



IP40 (CEI 60529)





size 128 x 63 mm.

• Measurement of lengths value display (7 segments / sign) and function

- symbols (top).

 •Measurement of squareness / rectitude display values and symbols (function keys, control by the operator display (points).
- Measured: 7
 decades Reduce
 sign.



PRESET function for entering a given value.
Continuous displaying.
Manual or automatic triggering of data transfer.
Output of predefined report with headers in 5 languages plus A4 format using an external printer unit.

Control Panel for TESA MICRO-HITE 350 / 600 / 900




















TESA MICRO-HITE Plus M 350 / 600 / 900

All TESA MICRO-HITE plus M height gauges are unique in that they have exceptional metrological capabilities and can be used intuitively with ease.

This method allows form and position error to be easily and quickly detected by means of a lever-type dial indicator – Check deviations from straightness or parallelism according to ISO 1101 when used in conjunction with TESA IG-13 linked to the Power panel plus M.

- Modular design descending from the successful TESA MICRO-HITE dynasty.
- Also equipped with the unique rotary power control located close to the rugged base. This feature serves for guiding the column that moves on an air cushion, commanding fast motion of the probe insert and triggering all main measuring functions. Its intuitive use allows accurate, easy handling of the column. A simple rotation causes the measuring head to move rapidly, approach the contact point quickly or slowly, probe up- or downward or execute bore measurement.
- Available in three different sizes with a measuring span of 365, 615 or 920 mm.
- Choice between two control panels for value processing and output.
- Metric and inch LC display with a resolution to 0,0001 and 0,001 mm, or inch equivalent.
- Autonomous run through batteries. No cumbersome cable.
- Built-in air bearing for easy displacement over the surface plate.
- Motorised measuring head for fast, accurate probing at each contact point with a constant measuring force.
- TESA μ system for matchless reliability and simplicity.
- High precision through CAA (Computer Aided Accuracy). All correction values stored in the memory still add to the mechanical precision.
- Coefficient of linear expansion matching that of steel (11,5 x 10⁻⁶ K⁻¹).
- RS232 data output.
- SCS calibration certificate delivered with every height gauge.





Factory standard



Incremental glass scale with opto-electronic data acquisition. Grating period: 20 µm. Opto-electronic input (TESA Patent)



Frontal, for model 350 < 5 µm, 600 < 7 µm, 900 < 9 µm.



Rugged nickel plated gauge base having 3 resting points, finely lapped



1 N Coupled for triggering the measuring force



Built-in air-bearing for easy move of the column over the surface plate



Measuring head mounted on a ball-bearing. Motorised head displacement at a varying speed from 7,5 up to 40 mm/s. Manual displacement: ≤ 600 mm/s. Automatic value capture with a constant measuring force.



Field measurement application range and accuracy: see technical data table



Rechargeable 6 V, 3.0 Ah or network adapter 100 ÷ 240 Vac/50 ÷ 60 Hz



≈ 12 h after 8 h of charging



TESA μ System



Perpendicularity using TESA IG-13



Perpendicularity using TESATAST











	80 %, no conden- sation
--	----------------------------





0	Net weight withou
	desks or block
	batteries. Basic
	instrument 350:
	33 kg, 600: 38 kg,
	900:45 kg

Shipping	packaging
- 11 0	1

(ID	Number
-----	--------

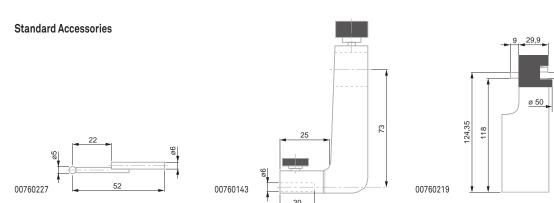




		· ·	h 4	
No		W) (
00730063	Set MICRO-HITE plus M 350	365	14	
00730064	Set MICRO-HITE plus M 600	615	24	
00730065	Set MICRO-HITE plus M 900	920	36	
CONSISTING	OF:	350	600	900
00730060	TESA MICRO-HITE plus M 350 main gauge	•		
00730061	TESA MICRO-HITE plus M 600 main gauge		•	
00730062	TESA MICRO-HITE plus M 900 main gauge			•
00760141	Rechargeable battery pack	•	•	•
00760142	Electric pump for creating the air-cushion beneath the gauge base, already mounted	•	•	•
00760143	Standard probe insert holder	•	•	•
00760219	Master piece for establishing the probe constant, nominal dimension to 6,350 mm / 0.250 in	•	•	•
00760151	Dust cover for TESA MICRO-HITE 350	•		
00760152	Dust cover for TESA MICRO-HITE 600		•	
00760153	Dust cover for TESA MICRO-HITE 900			•
00760227	Standard probe insert with shank and 5 mm dia. ball tip in tungsten carbide	•	•	•
04761054	Mains adapter 100 ÷ 200 VAC / 50 ÷ 60 Hz	•	•	•
04761055	Cable EU for mains adapter	•	•	•
04761056	Cable US for mains adapter	•	•	•
OPTIONAL A	CCESSORY:			
00760157	Rechargeable battery, 6V			

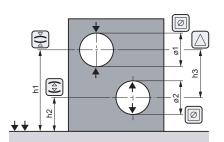
Technical data

	Models		MICRO-HITE plus M 350	MICRO-HITE plus M 600	MICRO-HITE plus M 900		
(4)		mm in	365 14	615 24	920 36		
	With standard accessory	mm in	0 ÷ 520 0 ÷ 20	0 ÷ 770 0 ÷ 30	0 ÷ 1075 0 ÷ 42		
	With probe insert holder No. 00760057	mm in	0 ÷ 575 0 ÷ 22	0 ÷ 825 0 ÷ 32	0 ÷ 1130 0 ÷ 44		
	With probe insert holder No. S07001622	mm in	0 ÷ 745 0 ÷ 29	0 ÷ 995 0 ÷ 39	0 ÷ 1300 0 ÷ 51		
(With standard accessory		(1,9 + 1,5 L) μm (L ir (0.0001 + 0.000001				
	With standard accessory		On flat surfaces: $2 \sigma = \le 0.5 \mu m / \le 0.00 = 0.00$				
	Frontal, mechanical Frontal and lateral using TESA IG-13	μm in	5 0,00020	7 0,00028	9 0,00035		

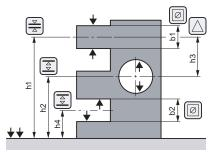




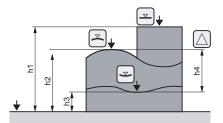




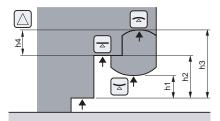
Measurement with change of the probe direction Probe constant included, considering the culmination point



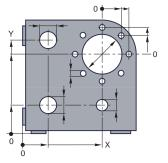
Measurement with change of the probe direction Probe constant included, disregarding the culmination point



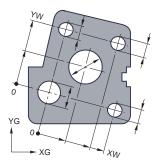
Measurement without change of the probe direction Probe constant excluded



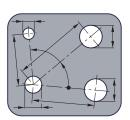
Measurement without change of the probe direction Probe constant excluded



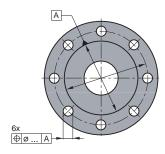
Two-Dimensional Measurement



Two-Dimensional Measurement

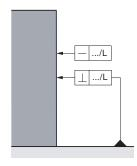


Two-Dimensional Measurement

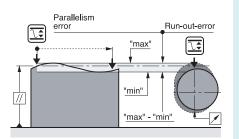


Two-Dimensional Measurement





Measurement of form and position errors



Measurement of form and position errors







See opposite



12,7 x 6,4 mm main display, 6,3 x 4,2 or 3,8 x 2,9 mm auxiliary display



mm/in conversion



Via TESA MICRO-HITE plus M



IP50 (IEC 60529)





Declaration of conformity



Keypad with 42 softkeys



Bidirectional RS232, optoelectronic and Centronics



- LC dual display, 128 x 63 mm in size. Length measure-ment: 7-segment/ digit upper display field for values
- plus symbols for the functions. Straightness or perpendicularity measurement: display field for values plus symbols (function keys). Operator controlled operations (full dot display).

 • Measured values:
- 7-decade display plus minus sign.



PRESET function for entering a given value. Acoustic signal. Manual or automatic triggering of data transfer. Output of predefined reports with headers in 5 languages (plus a programmable one) using an external printer unit (A4 format).

Control Panels for TESA MICRO-HITE Plus M 350 / 600 / 900



No		000	000		
		mm	in		
00760220	Power Panel for MICRO-HITE plus M with printer	0,0001 / 0,001 / 0,01	0.00001 / 0.0001 / 0.001		
00760221	Power Panel for MICRO-HITE plus M	0,0001 / 0,001 / 0,01	0.00001 / 0.0001 / 0.001		
OPTIONAL A	CCESSORIES:				
04765008	Thermal paper, 57 mm wide				
04761052	Extension cable, Sub-D 9p/f to 9p/m, 2 m				
04761063	Sub-D 9p/m to USB cable, 2 m				





TESA IG-13 Probe Set for Perpendicularity Measurement




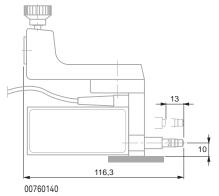


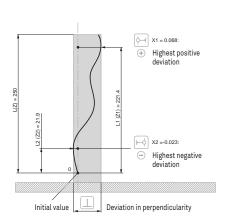
Factory standard

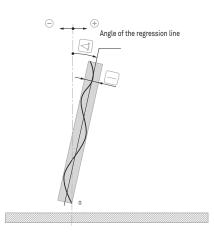
















00760140 TESA IG-13 Pobe set

CONSISTING OF:

00760138 TESA IG-13 Attachment 00760139 TESA IG-13 Digital probe

OPTIONAL ACCESSORIES: 01960005 Retraction lever

04761047 Connecting cable IG-13/Power Panel plus M 1 m (mini-DIN)









Factory standard



 $100\,\text{mm}$ / $4\,\text{in}$



0 to 160 mm 0 to 6.3 in



0,001 mm and 0,0001 mm or 0.0001 in and 0.00001 in



glass scale with opto-electronic data acquisition. Grating period: 20 µm.



Error max. tolerated G: see table



Repeatability limit: see table



Accuracy class according to DIN 876. Part 1



finely lapped



Measuring table (Lx PxH) 200 x 300 x 50 mm, Ø column 50 x



Granite measuring table; dull-chrome plated steel column, hardened and ground.



0,63 ± 0,1 N and 1 ± 0,1 N, switchable. Electromotorised activation.



Numerical interval to 0,001 mm/ 0,0001 in = 10 mm/s; to 0,0001 mm/ 0,0001 in = 5 mm/s; fast displacement = 30 mm/s



Electro-motorised gauge head displacement; can also be moved manually.



Via the control panel



11,5 x 10⁻⁶ K⁻¹

TESA-µHITE

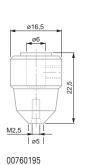
Compact design with measuring stand included — Sensor equipped with a system for coaxial measuring according to the Abbe principle or using an offset probe relative to the gauge axis. Measures internal, external, height, depth, step and distance dimensions on geometric elements having either a flat, parallel or cylindrical surface — Automatic detection of the culminating point on bores or shafts — Dynamic probing with memory functions "max.", "min." and "max.-min.". The whole system provides the best solution for measuring straightness, flatness and parallelism or inspecting axial and radial runouts depending on the chosen tool configuration.

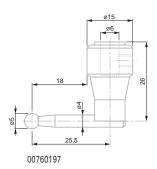
- Ideal for workpiece inspection close to the production area.
- 100 mm measuring span.
- 0,001 mm and 0,0001 mm or 0.0001 in and 0.00001 in scales intervals.
- Max. perm. error as low as 2 μm (or 1 μm when checking coaxiality).
 - Integrated temperature sensor so that the coefficient of linear expansion of each gauge unit matches that of steel (11,5 x 10⁻⁶ K⁻¹).
- Motorised measuring head for fast probing at each point.
- Automatic value capture, controlled over the stability of the measuring force, but also all measured values.
- Constant measuring force through the motor-driven actuator. Switchable.
- No manual calculation needed.
- RS232 data output with direct connection to TESA PRINTER SPC.
- Memory capacity for 99 single values.

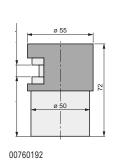
Accuracy

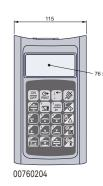
0 ¢						
μm	in	μm	in			
1,0	0.00005	0,5	0.00002			
2,0	0.0001	1,0	0.00004			
Applicable with used standard accessory						
	1,0 2,0	1,0 0.00005 2,0 0.0001	1,0 0.00005 0,5 2,0 0.0001 1,0			

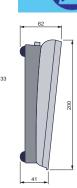











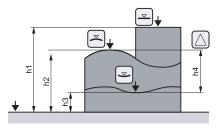


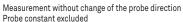


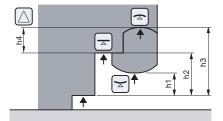




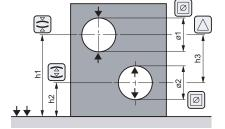
5°C to 40°C

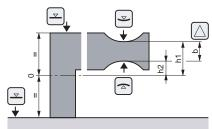






Measurement without change of the probe direction Probe constant excluded



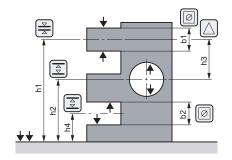


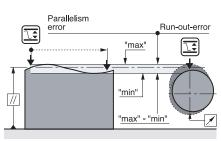


Measurement with change of the probe direction Probe constant included, considering the culmination point

04761063

Sub-D 9p/m to USB cable, 2 m





Measurement with change of the probe direction Probe constant included, disregarding the culmination point





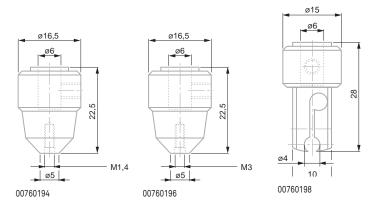


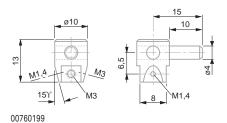


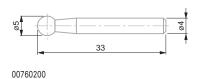
Optional Accessories for TESA-µHite

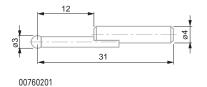
Swivel support for control panel

Axial probe holder for probe inserts with a M1,4 thread
Axial probe holder for probe inserts with a M3 thread
Radial probe holder with a 4 mm dia. mounting bore
Universal probe insert holder with a 4 mm dia. clamping shank (used in conjunction with radial probe holder No. 00760198). M1,4 plus M3 threads (2 x 2) for the probe inserts
Probe insert with a 5 mm dia. tungsten carbide ball tip. Also with a 4 mm dia. fixing rod for use with radial probe holder insert No. 00760198.
Probe insert with a 3 mm dia. tungsten carbide ball tip. Also with a 4 mm dia. fixing rode for use with radial probe holder No. 00760198.
Spare batteries for control panel No. 00760204, 6 Vdc/1,2 Ah.













Sets of Accessories for Height Gauges













00760232 Starter accessory kit with 4 elements for TESA Height Gauges

CONSISTING OF:

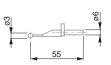
00760061 Probe insert with a 3 mm dia. carbide ball tip

Probe insert with a carbide disc tip E = 2 mm / \emptyset 14 mm for grooves, slots, centering shoulders etc. 00760075

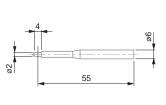
00760082 2 mm dia. probe insert with a small cyl. carbide face

Probe inserts with a stainless steel shank, hardened. Also with one flat and one spherical carbide measuring face. Interchangeable shank. 00760094

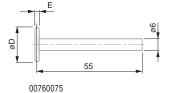
059215 Plastic box



00760061



00760082













Sets of Accessories for Height Gauges







00760173 Starter accessory kit with 8 elements for TESA Height Gauges

CONSISTING OF:

00760061 Probe insert with a 3 mm dia. carbide ball tip 00760060 Probe insert with a 10 mm dia. carbide ball tip

00760075 Probe insert with a carbide disc tip E = 2 mm / Ø 14 mm for grooves, slots, cente-

ring shoulders etc.

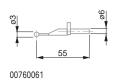
00760093 Probe insert with a cylindrical, tungsgten carbide measuring face

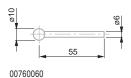
(10 mm dia., 12 mm long). Steinless steel body, handened.

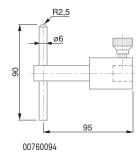
Probe inserts with a stainless steel shank, hardened. Also with one flat and one spherical carbide measuring face. Interchangeable shank. 00760094

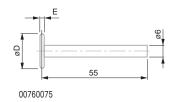
00760228 Probe insert dia. 1 mm with shank and ball tip in tungsten carbide 00760229 Probe insert dia. 2 mm with shank and ball tip in tungsten carbide

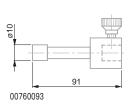
00760230 Probe insert dia. 3 mm with shank and ball tip in tungsten carbide



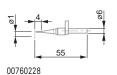


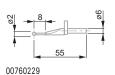


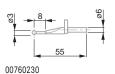














55

Sets of Accessories for Height Gauges

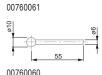





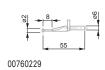
Shipping packaging





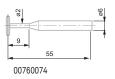




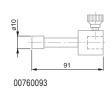


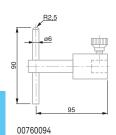
















00760148 Full accessory set with 17 elements for TESA Height Gauges

CONSISTING OF:

00760068

00760057 Probe insert holder for extending the application range
 00760060 Probe insert with a 10 mm dia. carbide ball tip
 00760061 Probe insert with a 3 mm dia. carbide ball tip

00760066 Probe insert Ø 2,2 mm (for M3 to M16 threads) with carbide, barrel-shaped measuring faces for cylindrical bores as well as for determining the position of metric

inside threads (or similar).

00760067 Probe insert Ø 4,5 mm (for M6 to M48 threads) with carbide, barrel-shaped mea-

suring faces for cylindrical bores as well as for determining the posiition of metric inside threads (or similar).

Probe insert Ø 9,7 mm (for M12 to M150 threads) with carbide, barrel-shaped measuring faces for cylindrical bores as well as for determining the position of

metric inside threads (or similar).

00760074 Probe insert with a carbide disc tip $E = 1 \text{ mm} / \emptyset 4,5 \text{ mm}$ for grooves, slots, cente-

ring shoulders etc.

00760075 Probe insert with a carbide disc tip $E = 2 \text{ mm} / \emptyset 14 \text{ mm}$ for grooves, slots, cente-

ring shoulders etc.

00760076 Probe insert with a carbide disc tip E = $3 \text{ mm} / \emptyset 19 \text{ mm}$ for grooves, slots, cente-

ring shoulders etc.

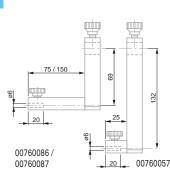
00760082 2 mm dia. probe insert with a small cyl. carbide face

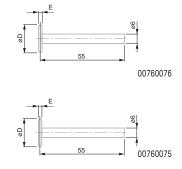
00760086 Probe insert holder for depth up to 110 mm (L = 75 mm) 00760087 Probe insert holder for depth up to 185 mm (L = 150 mm)

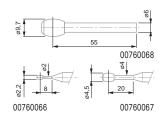
00760094 Probe inserts with a stainless steel shank, hardened. Also with one flat and one

spherical carbide measuring face. Interchangeable shank.

00760228 Probe insert dia. 1 mm with shank and ball tip in tungsten carbide
 00760229 Probe insert dia. 2 mm with shank and ball tip in tungsten carbide
 00760230 Probe insert dia. 3 mm with shank and ball tip in tungsten carbide













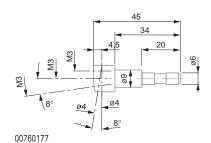


Sets of Accessories for Height Gauges

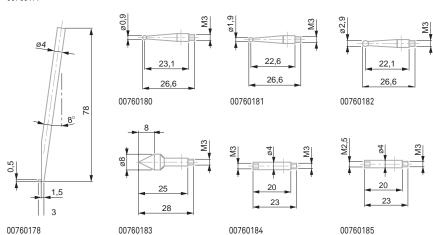


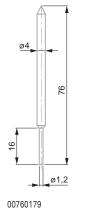
Extension, 20 mm, with a M3 thread for inserts with M3 thread

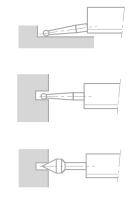
Extension, 20 mm, with a M3 thread for inserts with M2,5 thread

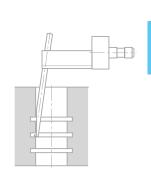


00760184













Sets of Accessories for Height Gauges





00760186 Set of probe inserts for TESA-µHITE

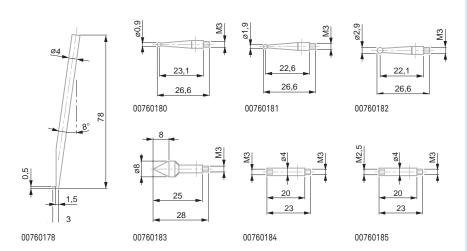
CONSISTING OF:

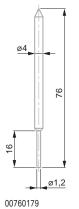
00760178 Hardened steel rod for grooves, centring shoulders, blind bores etc, angled through 8° 00760179 Tungsten carbide cylindrical rod for depth measurement 00760180 Probe inserts with a 0,9 mm dia. hardened steel ball tip 00760181 Probe inserts with a 1,9 mm dia. hardened steel ball tip 00760182 Probe inserts with a 2,9 mm dia. hardened steel ball tip 00760183 Hardened steel probe insert with a cone-shaped measuring face, 8 mm dia. 00760184 Extension, 20 mm, with a M3 thread for inserts with M3 thread

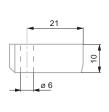
Shipping packaging

Declaration of conformity

00760185 Extension, 20 mm, with a M3 thread for inserts with M2,5 thread 00760187 Probe insert holder

















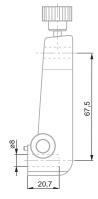


Probe Holder No. 00760223 for Inserts with 8 mm Diameter





00760223 Probe holder for inserts with 8 mm diameter





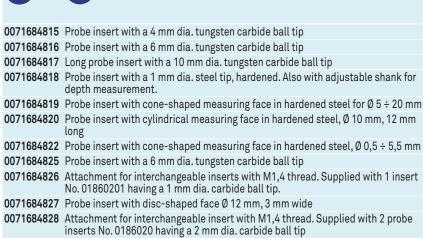


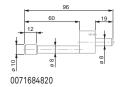


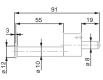
Optional Accessories for Use with Insert Holder No. 00760223



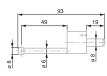




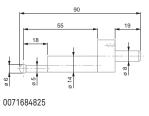


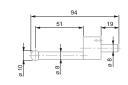


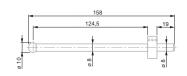
0071684827





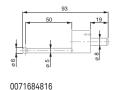




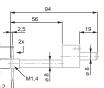


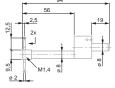
0071684829 0071684817

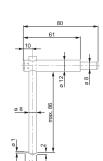




0071684829 Probe insert with a 10 mm dia. tungsten carbide ball tip 0071684832 Probe insert with a 8 mm dia. tungsten carbide ball tip

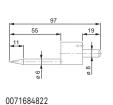


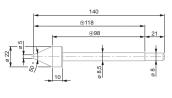




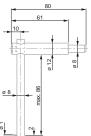


0071684826





0071684828

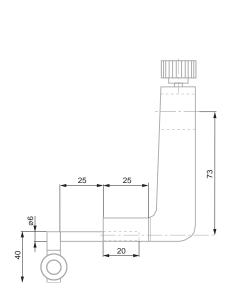



0071684818



Accessories for Measuring Perpendicularity by Means of a Dial Test Indicator

Used with TESA MICRO-HITE plus M, TESA MICRO-HITE, TESA-HITE 400/700 and TESA-HITE plus M 400/700.









00760222 Probe insert holder for a dial test indicator (lever-type)









Factory standard



Floating zero



DIN 862 For lengths up to 600 mm = 30 µm 1000 mm = 40 µm



Steel base, hardened



Wooden case



Declaration of conformity



Identification number



Slider with interchangeable scriber. Also with back mounted clamping holder having a 8 mm diameter. Slider with locking screw and fine adjust device. Base has a ground face with dust grooves. Top face also ground.



Preset and Hold functions

ETALON Height and Scribing Gauges with Digital Display

Electronic height and scribing gauges

- Resolution to 0,01 mm/0.005 in
- RS232 interface



No				
	mm	in	Column, mm	Base (L x H x W) mm
07739001	0 ÷ 300	0 ÷ 12	25 x 6	60 x 40 x 100
07739002	0 ÷ 600	0 ÷ 24	30 x 12	110 x 50 x 160
07739003	0 ÷ 1000	0 ÷ 40	30 x 12	110 x 50 x 160

Accessories for ETALON Height and Scribing Gauges with Digital Display



Rotating and tilting version with a 8 mm dia. shank. To be used with No. 07769005



