
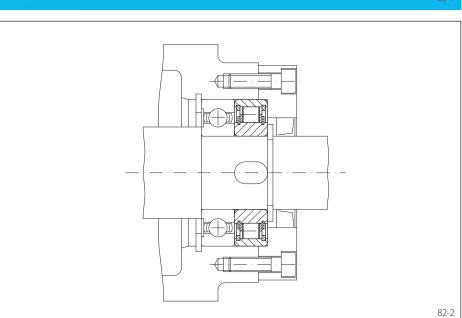
Internal Freewheels FCN ... R

for press fit on the outer ring with rollers







Features

Internal Freewheels FCN ... R are roller freewheels without bearing support and with series 62 ball bearing dimensions.

The outer ring is pressed into the customer housing. This makes compact, space-saving fitting solutions possible.

The freewheels FCN ... R are used as:

- Backstops
- Overrunning Clutches
- Indexing Freewheels

Nominal torques up to 840 Nm. The torque is transmitted on the outer ring by press fit. Bores up to 80 mm.

Application example

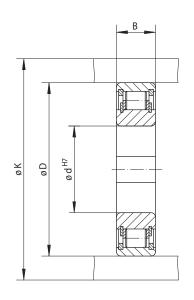
Internal Freewheel FCN 45 R as a backstop fitted to the end of the intermediate shaft of a spur gearbox in the drive of a chain conveyor. In the case of a motor stop, the conveyor must be held securely so that the conveyor goods do not pull backwards. The thin outer ring that is pressed into the housing enables a space-efficient fitting solution.

Internal Freewheels

Internal Freewheels FCN ... R

for press fit on the outer ring with rollers





83-1

Indexing Freewheel Overrunning Clutch Backstop	Standard type For universal use	Dimensions			

			Max.s	speed	Bore	В	D	K	Weight
Freewheel Size	Туре	Nominal torque Nm	Inner ring freewheels/ overruns min ⁻¹	Outer ring freewheels/ overruns min ⁻¹	d	mm	mm	mm	kg
ECNI O									_
FCN 8	R	3,2	4300	6700	8	8	24	28	0,02
FCN 10	R	7,3	3500	5 3 0 0	10	9	30	35	
FCN 12	R	11,0	3 2 0 0	5 000	12	10	32	37	0,05
FCN 15	R	12,0	2800	4400	15*	11	35	40	0,08
FCN 20	R	40,0	2200	3 300	20*	14	47	54	0,12
FCN 25	R	50,0	1900	2900	25*	15	52	60	0,15
FCN 30	R	90,0	1600	2400	30*	16	62	70	0,24
FCN 35	R	135,0	1350	2100	35*	17	72	80	0,32
FCN 40	R	170,0	1200	1 900	40*	18	80	90	0,40
FCN 45	R	200,0	1150	1 750	45*	19	85	96	0,45
FCN 50	R	220,0	1050	1650	50*	20	90	100	0,50
FCN 60	R	420,0	850	1350	60*	22	110	122	0,80
FCN 80	R	840,0	690	1 070	*08	26	140	155	1,40

The maximum transmissible torque is 2 times the specified nominal torque. See page 14 for determination of selection torque.

Mounting

Internal freewheels FCN ... R are without bearing support. Concentric alignment of inner and outer ring must be provided by the customer.

The torque is transmitted on the outer ring by press fit. In order to transmit the torques specified in the table, the outer ring must be accommodated in a housing with an external diameter K. The housing is made of steel or grey cast iron in minimum quality GG-20. When using other housing materials or smaller external diameters, we urge you to contact us regarding the transmissible torque.

The tolerance of the housing bore D must be ISO H7 or J6 and the tolerance of the shaft must be ISO h6 or j6.

Lubrication

An oil lubrication of the specified quality must be provided.

Example for ordering

Freewheel size FCN 30, standard type:

FCN 30 R

Keyway according to DIN 6885, page 1 • Tolerance of keyway width JS10. * Keyway according to DIN 6885, page 3 • Tolerance of keyway width JS10.